

# **WARN Industrial Winch**

Model	Part Number	Motor Type
Series 30XL-LP Hydraulic Winch Air Clutch	80510	Hydraulic 14.6 ci (240cc)



The Warn Series XL product line combines durable cast iron construction, high efficiency hydraulic motor, and a robust 2X rated load braking system with a permanently lubricated and hardened 2-stage planetary gear train for superior intermittent-duty performance for loads up to 30,000 lbs. Winches are also available with manual or air clutches and 2 drum widths. A roller tension plate is standard along with bi-directional operation and a variety of mounting options to fit a variety of applications.

Warn Series XL winches are not suitable for hoisting applications or movement of persons.

## **Accessories**

Description: Part Number Fairlead SRS-XL-LONG 77869 Wire Rope Assembly 5/8"x245' EIPS 77454 Snatch Block XL-60K LB 80858

Engineering Data								
Rated Pulling Force:	30000	lbf	13608	kgf				
Drum Barrel Diameter:	6.25	in	159	mm				
Drum Flange Diameter:	13.50	in	343	mm				
Distance Between Flanges:	14	in	356	mm				
Recommended Maximum Wire Rope Diameter:	5/8	in	15.9	mm				
Recommended Minimum Wire Rope Breaking Strength:	41200	lbf	18688	kgf				
Approximate Shipping Weight:	361	lb	164	kg				
Duty Cycle (intermittent per SAE J706 section 6.2):	1000	ft	304.8	m				
Mounting Bolt Torque:	159	ft*lbf	216	N*m				
Maximum Layers of Wire Rope:	5							
Gear Reduction:	36:1							
Brake Type:	Spring Applied Disk							
Contactor / Remote Type:	N/A							

### **Drum Rotation Standards** Compliance

20.0

1. -SAE J706 2.-CE Machinery Directive 98/37/EC and 2006/42/EC

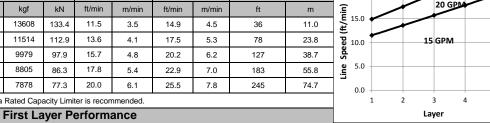


Viewed from Motor End

	Performance By Layer- 5/8" (15.9 mm) dia. rop								
Drum Laver	Line Load	I*		Line Spec	ed 15 GPM	Line Spee	d 2		
Di uili Layei									

Drum Layer	Line Load *			Line Speed 15 GPM		Line Speed 20 GPM		Drum Capacity	
	lbf	kgf	kN	ft/min	m/min	ft/min	m/min	ft	m
1	30000	13608	133.4	11.5	3.5	14.9	4.5	36	11.0
2	25385	11514	112.9	13.6	4.1	17.5	5.3	78	23.8
3	22000	9979	97.9	15.7	4.8	20.2	6.2	127	38.7
4	19412	8805	86.3	17.8	5.4	22.9	7.0	183	55.8
5	17368	7878	77.3	20.0	6.1	25.5	7.8	245	74.7

Never exceed the Rated Pulling Force. Installation of a Rated Capacity Limiter is recommended.



Line Load		Pressure Drop	at 15 GPM	Pressure Drop	Duty Cycle		
lbf	kgf	psi	BAR	psi	BAR	min/10min	1
0	0	840	57.9	995	68.6	N/A	
7500	3402	1020	70.3	1308	90.2	N/A	
15000	6804	1475	101.7	1660	114.5	N/A	
22500	10206	1900	131.0	2025	139.6	N/A	1
30000	13608	2625	181.0	2450	168.9	N/A	
							1

3000 (is 2250 Pressure Drop (2230 1500 750 20 GPM 15 GPM 0 10000 20000 30000 Line Load (lbf)

20 GPM

WARN INDUSTRIES, INC **Industrial Products** 

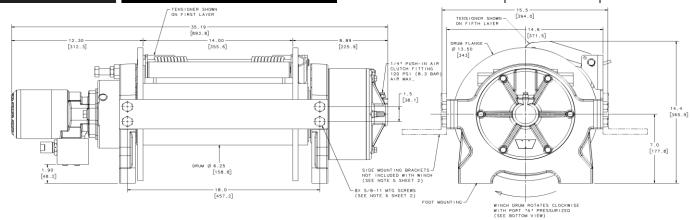
Customer Service (North America): 1.800.543.9276 Customer Service (International): 1.503.722.3008 FAX: 1.503.722.3000 www.warn.com

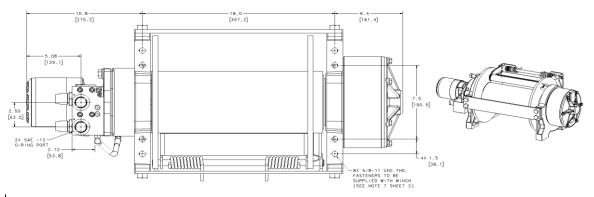
12900 S.E. Capps Road, Clackamas, OR USA 97015



# **WARN Industrial Winch**

# Model Part Number Motor Type Series 30XL-LP Hydraulic Winch Air Clutch Part Number Motor Type Hydraulic 14.6 ci (240cc)





Motor / Contactor may be rotated in 90 degree increments. Clutch housing may be rotated in 60 degree increments.

Units are given in inches [millimeters], unless otherwise specified

### **Recommended Mounting- Always Observe Correct Drum Rotation Hydraulic System Specifications** Pull from bottom of winch Pull from bottom of winch Pull from top of winch 207 BAR Maximum System Pressure: 3000 Maximum Motor Pressure Drop: 3000 207 BAR Maximum Rated Input Flow: 20 GPM 76 LPM 3-position, 4-way, open Control Valve Type: center, spring return (motor spool) **Control Valve Schematic** W Feet down Feet forward Feet forward Pull from top of winch Pull from top of winch Pull from top of winch U в∤̂г ∮† A Note: Drum rotates clockwise with Port A pressurized when viewed Feet down without angle brace Feet down with angle brace Angle Braces Only

WARN INDUSTRIES, INC Industrial Products

Customer Service (North America): 1.800.543.9276 Customer Service (International): 1.503.722.3008 FAX: 1.503.722.3000 www.warn.com

12900 S.E. Capps Road, Clackamas, OR USA 97015