

## **WARN Industrial Winch**

| Series 9-A-30          |
|------------------------|
| <b>Hydraulic Winch</b> |
| Manual Clutch          |

Model

30279

**Part Number** 

Hydraulic 3.0 ci (50 cc)

**Motor Type** 

The Series 9 hydraulic winch features a 2-stage planetary gear train with a total reduction of 27:1. This winch uses a heavy duty automatic disc brake and a locking clutch lever. The 4" (102mm) steel drum provides excellent durability for the wire rope. Designed to meet SAE J706 and CE standards.

Due to the hydraulic motor sizing, this winch is designed for increased linespeed with a Rated Pulling Force of 7500 lbf (3402 kgf).



## **Accessories**

| Description:                      | Part Number |
|-----------------------------------|-------------|
| Wire Rope Tension Plate 10"       | 31149       |
| Fairlead Black 10"                | 24336       |
| Fairlead Chrome 10"               | 30859       |
| Remote Clutch Mechanical          | 38316       |
| Remote Clutch Air                 | 71370       |
| Wire Rope Assembly 3/8"x125' EIPS | 23674       |

| Engineering Data                                    |                         |        |         |     |  |  |
|---|-------------------------|--------|---------|-----|--|--|
| Rated Pulling Force:                                | 7500                    | lbf    | 3402    | kgf |  |  |
| Drum Barrel Diameter:                               | 4.00                    | in     | 102     | mm  |  |  |
| Drum Flange Diameter:                               | 8.24                    | in     | 209     | mm  |  |  |
| Distance Between Flanges:                           | 9.95                    | in     | 253     | mm  |  |  |
| Recommended Maximum Wire Rope Diameter:             | 1/2                     | in     | 12.7    | mm  |  |  |
| Recommended Minimum Wire Rope Breaking Strength:    | 15,100                  | lbf    | 6849    | kgf |  |  |
| Approximate Shipping Weight:                        | 80.0                    | lb     | 36.3    | kg  |  |  |
| Duty Cycle (intermittent per SAE J706 section 6.2): | 305                     | ft     | 93      | m   |  |  |
| Mounting Bolt Torque:                               | 35 - 40                 | ft*lbf | 47 - 54 | N*m |  |  |
| Maximum Layers of Wire Rope:                        | 4 (with 3/8" dia. rope) |        |         |     |  |  |
| Gear Reduction:                                     | 27:1                    |        |         |     |  |  |
| Brake Type:   | Disk                    |        |         |     |  |  |
| Contactor / Remote Type: N/A                        |                         |        |         |     |  |  |

Drum Rotation Standards Compliance



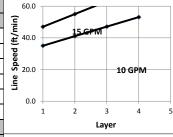


Viewed from Motor End

| Performance | By La | ayer- 3/8" | (9.5 mm) | ) dia. rope |
|-------------|-------|------------|----------|-------------|
|-------------|-------|------------|----------|-------------|

| Drum Layer  | Line Load * |      | Line Speed 10 GPM |        | Line Speed 15 GPM |        | Drum Capacity |     |      |
|-------------|-------------|------|-------------------|--------|-------------------|--------|---------------|-----|------|
| Druin Layer | lbf         | kgf  | kN                | ft/min | m/min             | ft/min | m/min         | ft  | m    |
| 1           | 7500        | 3402 | 33.4              | 35.0   | 10.7              | 47.0   | 14.3          | 25  | 7.6  |
| 2           | 6400        | 2903 | 28.5              | 41.1   | 12.5              | 55.0   | 16.8          | 54  | 16.5 |
| 3           | 5585        | 2533 | 24.8              | 47.1   | 14.4              | 63.1   | 19.2          | 88  | 26.8 |
| 4           | 4953        | 2247 | 22.0              | 53.1   | 16.2              | 71.1   | 21.7          | 126 | 38.4 |
|             |             |      |                   |        |                   |        |               |     |      |

Never exceed the Rated Pulling Force. Installation of a Rated Capacity Limiter is recommended.



| First Layer Performance |      |                         |       |                 |            |           |
|-------------------------|------|-------------------------|-------|-----------------|------------|-----------|
| Line                    | Load | Pressure Drop at 10 GPM |       | Pressure Drop a | Duty Cycle |           |
| lbf                     | kgf  | psi                     | BAR   | psi             | BAR        | min/10min |
| 0                       | 0    | 250                     | 17.2  | 400             | 27.6       | N/A       |
| 1500                    | 680  | 640                     | 44.1  | 810             | 55.8       | N/A       |
| 3000                    | 1361 | 1070                    | 73.8  | 1290            | 88.9       | N/A       |
| 4500                    | 2041 | 1530                    | 105.5 | 1750            | 120.7      | N/A       |
| 6000                    | 2722 | 2000                    | 137.9 | 2200            | 151.7      | N/A       |
| 7500                    | 3402 | 2600                    | 179.3 | (1)             | (1)        | N/A       |
| 9000                    | 4082 | (1)                     | (1)   | (1)             | (1)        | N/A       |

WARN INDUSTRIES, INC Industrial Products

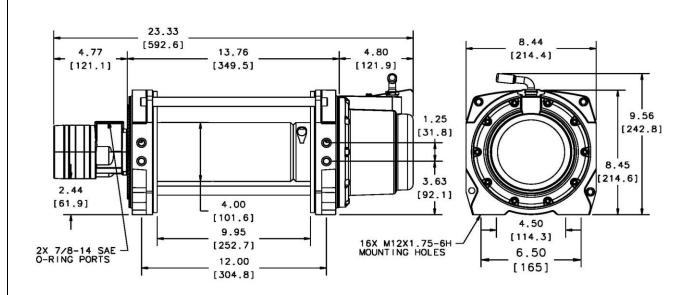
Customer Service (North America): 1.800.543.9276 Customer Service (International): 1.503.722.3008 FAX: 1.503.722.3000 www.warn.com

12900 S.E. Capps Road, Clackamas, OR USA 97015



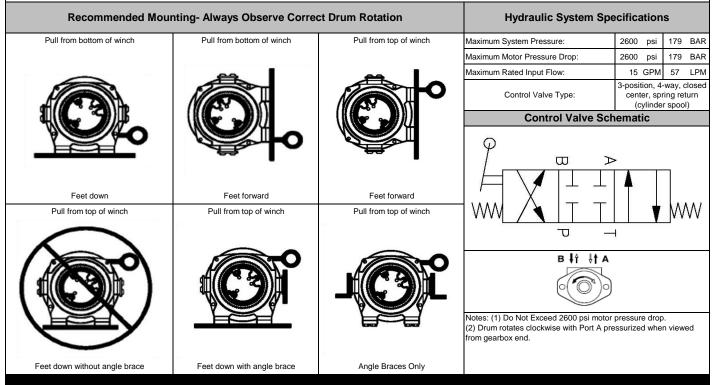
## **WARN Industrial Winch**

| Model   | Part Number | Motor Type                     |
|---|-------------|--------------------------------|
| Series 9-A-30<br>Hydraulic Winch<br>Manual Clutch | 30279       | Hydraulic<br>3.0 ci<br>(50 cc) |



Motor / Contactor may be rotated in 180 degree increments. Clutch housing may be rotated in 72 degree increments.

Units are given in inches [millimeters], unless otherwise specified



WARN INDUSTRIES, INC Industrial Products

Customer Service (North America): 1.800.543.9276 Customer Service (International): 1.503.722.3008 FAX: 1.503.722.3000 www.warn.com

12900 S.E. Capps Road, Clackamas, OR USA 97015